AZZA DOUBLE-BOWL





WASH BASIN

PRODUCT ID (RB.AZD.01G212.01.21)

Fine fire clay wall hung Wash Basins with a two tap holes in the centre of each bowl.

FEATURES

- Fine fire clay wash basin without overflow hole
- Contemporary design
- Single tap hole in centre
- Deep bowl for comfortable use
- Fulfills high design and quality expectations

INCLUDED COMPONENTS

Faucets not included

WARRANTY

25 year written warranty against crazing and dunting

STANDARDS APPLICABLE

Specified model meets or exceeds the following:

• BS EN 14688 : 2006

TECHNICAL INFORMATION

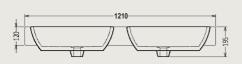
** Approximate measurements for comparison only

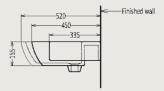
CONFIGURATION	WALL HUNG WASH BASIN
Weight	37 kg
Basin Area	470 X 350 X 130 X 2 mm
Height - Floor to Rim	850 mm
Nominal Dimensions	1210 X 525 X 185 mm
Waste Hole	48 mm
Faucet Hole	35mm
Water Depth	130 mm

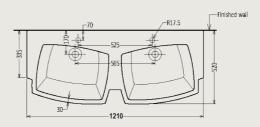
AZZA DOUBLE-BOWL WASH BASIN

TECHNICAL DRAWINGS

All drawings contain the necessary measurements, which are subject to standard tolerances. They are stated in mm, are drawn on a scale of 1:20 and are non-binding. Exact measurements, in particular for customized installation scenarios, can only be taken from the finished ceramic piece.







INSTALLATION NOTES

- · Install this product according to the installation guide
- Scan for instructions



Royal Ceramics Lanka PLC.

No.20, R.A. De Mel Mawatha, Colombo 03, Sri Lanka.

© 076 6 223 344 ⋈ info@rcl.lk ∰ www.rocell.com

FOLLOW US











^{**} Dimensions of fixtures are nominal and may vary within the range of tolerance. These measurements are subject to change or cancellation. No responsibility is assumed for use of superseded or voided leaflet.